



Self Guided Garden Guidelines










Welcome! Please spend a couple of minutes discussing these guidelines with your group before you begin to explore the Garden.

- 🌸 VanDusen Botanical Garden is a place of beauty with many wonderful plants and animals to see. For this reason, we ask visitors to refrain from picking any living plants or plant parts.
- 🌸 Respect the wildlife in the Garden, this is their home: Spend time observing the wildlife but try to not scare or hurt animals in any way including insects.
- 🌸 Respect your fellow Garden visitors: please do not run and make lots of noise in areas where other visitors might be enjoying some quiet time or a guided tour.
- 🌸 Keep to pathways and grassy areas when walking to protect our plants from accidental damage (always look where you are walking.)
- 🌸 Place all garbage in garbage cans, or appropriate recycling bins. If you can't find a garbage can or recycle bin, put it in your pocket or bag until you do find one.
- 🌸 When visiting indoor areas of the garden such as washrooms or entrance foyer, keep noise to a minimum and remember that other visitors and staff use these spaces as well.
- 🌸 Have lots of fun and enjoy the amazing world of plants!

Thank you for your support in helping to keep VanDusen Botanical Garden a beautiful place to visit. Enjoy your time here!

Self Guided Activities


Can you find any of any of this wildlife in the Garden?

 <p>Hummingbird</p>	 <p>Bee</p>	 <p>Turtle</p>
 <p>Butterfly</p>	 <p>Blue Heron</p>	 <p>Canada Goose</p>
 <p>Dragonfly</p>	 <p>Carp</p>	 <p>Chickadee</p>

Have a look around the garden for these natural treasures:




Pine cone



Leaf Skeleton



Rose



Lily Pads



Fern